PERENNIAL Perennial Value Microcap Opportunities Trust

	Month (%)	Quarter (%)	FYTD (%)	1 Year (% p.a.)	3 Years (% p.a.)	5 Years (% p.a.)	Since Inception (%p.a.)
Perennial Value Microcap Opportunities Trust (Net)	0.8	5.8	50.2	50.2	-	-	40.8
S&P/ASX Small Ordinaries Accum. Index	1.1	7.7	24.2	24.2	-	-	19.6
Value Added (Detracted)	-0.3	-1.9	26.0	26.0	-	-	21.2

[^]Since inception: February 2017. Past performance is not a reliable indicator of future performance.

Overview

- The Trust was +0.8% (net of all fees) in June to deliver an annual performance of 50.2% (net of all fees). Cumulative net returns since inception now sits at 62.1%.
- · June is always a volatile month in microcaps with some illiquid stocks vulnerable to tax-loss selling while other investors are reluctant to sell their winners
- · In circumstances where this behaviour pushes stocks to extreme levels we aim to take advantage for our investors - either buying bargains or locking in profits where valuations become stretched.
- · Valuations remain at elevated levels across the market however microcap investors have an advantage of choosing from a very large investment universe. As a result the portfolio still looks attractive from both a valuation perspective (10.4x PE in FY20 - 30.0% discount to market) and growth profile (3yr average EPS growth

Perennial Value Microcap Opportunities Trust

The aim of the Trust is to grow the value of your investment over the long term by investing in a portfolio of Australian companies that are either listed or unlisted companies found outside the S&P/ASX Top 100 Index, and to provide a total return (after fees) that exceeds the S&P/ASX Small Ordinaries Accumulation Index measured on a rolling three-year basis.

Portfolio Managers Andrew Smith, Sam Berridge

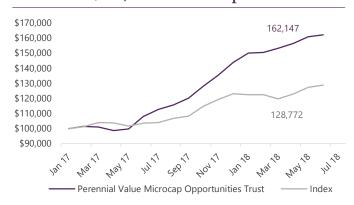
Trust FUM	Distribution Frequency
AUD \$41 million	Annual
Minimum Initial Investment	Trust Inception Date

\$25,000 February 2017

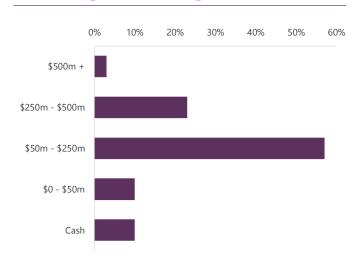
Fees APIR Code 1.20% + Perf fee WPC3982AU

Top 5 Positions	Trust (%)	Market (%)	
Veris Ltd	3.3	0.0	
Acrow Formwork and Construction Ltd	3.3	0.0	
Codan Ltd	3.2	0.0	
Clover Corp Ltd	3.0	0.0	
PWR Holdings Ltd	3.0	0.0	

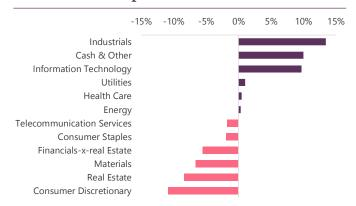
Growth of \$100,000 Since Inception



Market Capitalisation Exposure



Sector Active Exposure vs Index



Trust Review

The Trust delivered a 0.8% net return during June as we looked to reposition the portfolio locking gains in some of last years winners and reinvesting in several new positions – including two IPO's and two pre-IPO opportunities.

The modest gain at the Trust level was contrasted by some significant share price moves in individual stocks - again showing the benefit of a diverse portfolio.

Resource names were volatile with strong performance from:

- Galena Mining (+25.0%) after a scoping study for its Abra lead deposit suggested a financially robust project with quick payback
- Kalium Lakes (+22.7%) following an offtake agreement with a global potash producer which helps finance stage 1 of the project

Contrasted by weak performance from:

NSL Consolidated (-28.6%) as day traders exit the stock ahead of a share consolidation. We used this weakness to add to the position

Investor interest continued to grow in two of our higher growth names with broker presentations and reports on **Nearmap** (+25.4%) and Clover (+15.7%) during the month. This was contrasted by profit taking in some of our best performers from last year with HRL Holdings (-11.9%) and PolyNova (-12.3%).

Veris (+8.9%) provided a comprehensive update at an investor day in Sydney and clearly demonstrated the many ways in which they can earn revenues from the infrastructure boom currently happening on up and down the east coast of Australia.

Market Review – Australia (%)

S&P/ASX Small Ordinaries Index	+1.1
Energy	+6.7
Materials	-0.6
Industrials	-1.7
Consumer Discretionary	+1.9
Health Care	+1.0
Financials-x-Real Estate	+1.4
Real Estate	+4.3
Information Technology	+5.4
Telecommunication Services	+1.3
Utilities	+1.2

Invest Online Now

Contact Us



Level 27, 88 Phillip Street Sydney NSW 2000







Signatory of:





Trust Activity

We locked in gains in several takeover targets during the month selling Mitula Group, Specialty Fashion and iSelect. We also exited Tawana given concerns of increasing Lithium supply. We used the proceeds to invest in the several placements as well as attractively priced IPO's and pre-IPO opportunities.

One example is Primero (PGX.ASX) which lists next month and is a growing mining and power construction company trading on an attractive multiple of 5.0x EV/EBIT.

At month end the Trust held 60 stocks and cash of 7.4%.

A distribution to unit holders of 11.3 cents per unit will be made in July reflecting capital gains and income realised during the year.

As always, our focus will continue to be on investing in quality companies which are offering attractive valuations.



Source: Portfolio Manager Sam Berridge visiting Kalium Lakes.

Global, Currency & Commodities (%)

S&P500	+0.5
Nikkei225	+0.5
FTSE100	-0.5
Shanghai Composite	-8.0
RBA Cash Rate	1.50
AUD / USD	-2.4
Iron Ore	+0.8
Oil	+2.4
Gold	-3.5
Copper	-3.9

Issued by: The Investment Manager, Perennial Value Management Limited, ABN 22 090 879 904, AFSL: 247293. Responsible Entity: Perennial Investment Management Limited ABN 13 108 747 637, AFSL: 275101. This promotional statement is provided for information purposes only. Accordingly, reliance should not be placed on this promotional statement as the basis for making an investment, financial or other decision. This promotional statement does not take into account your investment objectives, particular needs or financial situation. While every effort has been made to ensure the information in this promotional statement is accurate; its accuracy, reliability or completeness is not guaranteed. Past performance is not a reliable indicator of future performance. Gross performance does not include any applicable management fees or expenses. Net performance is based on redemption price for the period and assumes that all distributions are reinvested. Fees indicated reflect the maximum applicable. Contractual arrangements, including any applicable management fee, may be negotiated with certain large investors. Investments in the Trusts must be accompanied by an application form. The current relevant product disclosure statements, additional information booklet and application forms can be found on Perennial's website www.perennial.net.au.